

Balance Board

By Jaime Costiglio

Difficulty

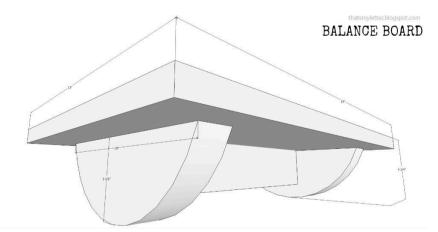
Easy

This balance board is a simple plan that makes a great kids toy and even better gift. It's a build that provides kids hours of a challenging, engaged activity all for very little cost in supplies.









Page 1 of 4



Tools

Other Tools

Circular Saw (corded)

Jigsaw

Miter Saw

Tape Measure

Drill (cordless)

Sander

Materials

Wood Products

- 1 Plywood , 3/4" Thick , 13" X 19" Scrap
- 1 Board , 2x4 , 24"
- 1 Board , 2x3 , 24"

Hardware & Supplies


- 4 3" Wood Screws
- 4 2" Wood Screws
- 1 Wood Glue


Page 2 of 4



Cut List & Parts

- 2 Rockers , 2x4 @ 10"l
- 1 Rocker Support , 2x3 @ 13"I
- 1 Board , 3/4" @ 13" X 19"





Page 3 of 4



Directions

Step 1

1

Visit http://thatsmyletter.blogspot.com/2015/06/balance-board.html for complete steps and how-to build this balance board.



Page 4 of 4